Item remitted to Council from Audit & Scrutiny Committee held on 27 March 2025.

AGENDA ITEM No. 5 (i)

EAST RENFREWSHIRE COUNCIL

AUDIT & SCRUTINY COMMITTEE

27 March 2025

Report by Head of Finance (Chief Financial Officer)

INTERIM (QUARTER 4) TREASURY MANAGEMENT REPORT FOR 2024/25

PURPOSE OF REPORT

1. To advise the Audit & Scrutiny Committee on the Treasury Management activities for the period ending 28 February 2025.

RECOMMENDATION

- 2. It is recommended that the Committee:
 - note the Interim Treasury Management Report for Quarter 4 2024/25;
 - recommend to Council that the proposed increases in the Prudential Indicators, as a result
 of the introduction of the new financial reporting standard, IFRS16, be approved; and
 - recommend to Council that the attached organisations for investment of surplus funds be approved.

BACKGROUND

3. In line with the CIPFA Code of Practice on Treasury Management, the Audit & Scrutiny Committee is responsible for ensuring effective inspection of treasury management activities and this report is submitted in accordance with this requirement.

SUMMARY

4. Overall, the report demonstrates a well-managed treasury function within the Council. The average interest rate on long-term borrowing has increased slightly from that reported in January due to the inclusion of assets in-line with the new financial reporting standard. The Council continues to adopt a prudent approach to treasury management and, in particular, highlights that 5.59% of loans held as at 28 February 2025 had variable interest rates, which is well below the Council's approved upper limit of 15%. The resulting stability in borrowing assists the Council in responding to the current national economic pressures.

RECOMMENDATION

- 5. It is recommended that the Committee:
 - note the Interim Treasury Management Report for Quarter 4 2024/25;
 - recommend to Council that the proposed increases in the Prudential Indicators, as a result of the introduction of the new financial reporting standard, IFRS16, be approved; and
 - recommend to Council that the attached organisations for investment of surplus funds be approved.

REPORT AUTHOR

Head of Finance (Chief Financial Officer): Kirsty Stanners
Chief Accountant: Barbara Clark
Telephone Number: 0141 577 3068

E-mail: <u>barbara.clark@eastrenfrewshire.gov.uk</u>

Report Date: 03 March 2025



EAST RENFREWSHIRE COUNCIL

Appendix 1

INTERIM TREASURY MANAGEMENT REPORT QUARTER 4 2024/25

Table 1

1. Actual External Debt

	Borrowing 01/12/24 £M	Average Interest %	Borrowing 28/02/25 £M	Average Interest %	Change in Qtr £M			
Long Term Borrowing								
Public Works Loan Board Local Authority Bonds PFI / PPP Finance Leases IFRS16 Asset Leases	137.48 14.40 68.13	3.54 4.60 7.17	137.48 14.40 101.38 4.14	3.54 4.60 7.17 5.09	0.00 0.00 33.25 4.14			
Total Long Term	220.01	4.73	257.40	5.05	37.39			
Net Short Term Investments/Borrowing								
Temporary Investments/Borrov	ving (38.13)	4.78	(35.92)	4.51	2.21			

NOTES

- (i) For the purposes of this report, long-term borrowing means loans taken on a long-term basis. This differs from the Annual Accounts, which have to categorise long-term loans with less than a year until repayment as short-term loans. Loans above totalling £0.003 million come into this category.
- (ii) The Treasury Strategy approved by the Council on 28 February 2024, ratified external borrowing of £62m from the Public Works Loan Board. No further borrowing has been undertaken since Quarter 3, when £25m borrowing was agreed with the Public Works Loan Board (PWLB).
- (iii) There has been a slight increase to the average interest rate on long-term borrowing from that reported previously due to the inclusion of assets in-line with the new financial reporting standard.
- (iv) The Council's net external borrowing position has increased in total by £39.60 million during the quarter mainly due to the inclusion of the new financial reporting standard in addition to both the revenue and capital cash flows.
- (v) The Council's activity in the temporary investments market is shown along with the corresponding interest rate movements in Appendices 2 5. In response to difficulties in the financial markets and as part of a risk managed process designed to protect the principal of the sums invested, the maximum period of investment was restricted to 6 months.
- (vi) As at 28 February 2025, the Council had 5.59% of its total debt outstanding in variable rate loans. For the Council to gain a high level of stability in overall borrowing costs, the Council's Treasury Policy Statement requires the exposure to variable rate loans to be less than 15% of the total debt outstanding.
- (vii) Appendix 6 shows the Bank of England MPC base rate covering the period April 2022 to the date of this report.

2. PWLB

The primary source of medium/long term borrowing is from the UK Government through the Public works Loans Board (PWLB). The PWLB provides loans to local authorities at rates, which are in general more attractive than loans available from other sources.

3. DEBT MATURITY PROFILE

The Council's debt maturity profile at 28 February 2025 is shown both below and in Graph format at Appendix 7.

It is a requirement of the Council's Treasury Policy Statement that the maximum amount of long-term debt maturing in any one year should be no more than 15% of the Council's long-term debt outstanding, at the time of borrowing.

The Council's Debt Maturity Profile as at 28 February 2025 was within the agreed limits.

Long Term Debt Maturity Profile as at 28 February 2025

	PWLB	Local Authority Bond	Total	
	£M	£M	£M	%
24/25	0.00	0.00	0.00	0.00
25/26	0.00	0.00	0.00	0.00
26/27	5.01	0.00	5.01	3.30
27/28	2.01	0.00	2.01	1.32
28/29	10.00	0.00	10.00	6.58
29/30	15.00	0.00	15.00	9.88
30/31	0.00	0.00	0.00	0.00
31/32	0.00	0.00	0.00	0.00
32/33	0.00	0.00	0.00	0.00
33/34	0.00	0.00	0.00	0.00
After 2034/35	105.46	14.40	119.86	78.92
Total	137.48	14.40	151.88	100.00

4. PRUDENTIAL INDICATORS

In line with the agreed monitoring arrangements for the Prudential Indicators, listed below there is a table showing all the prudential indicators comparing the approved indicator, as reported to the Council on 28 February 2024 along with the projected outturn figures recorded at 30 June 2024, 30 September 2024, 30 November 2024 and 28 February 2025.

As explained in February 2024 when the Treasury Management Strategy was presented to this committee, a new financial reporting standard was due to be implemented during the current financial year and that all assets that are leased, rented or hired and were previously off balance sheet, now had to be included. Detailed data gathering to identify these assets has now been substantially completed and, as anticipated, this data has impacted on the levels of most of the Prudential Indicators. The Prudential Indicators that have been reviewed to incorporate the requirements of the recently adopted standard are highlighted in the table below.

Prudential Indicator	Approved indicator £'000s	Projected Outturn @ 30/06/24 £'000s	Projected Outturn @ 30/09/24 £'000s	Projected Outturn @ 30/11/24 £'000s	Projected Outturn @ 28/02/25 £'000s
Capital Expenditure: Approval is requested to the level set as at 28/02/25	75,740	77,738	77,657	74,588	104,794
Comment	revised plan General Fur	ning of capital	projects within grammes, movi	30 November is both the Hous ng capital sper year.	ing and
	that relate to		cial reporting s	clude the asse standard (IFRS I.	
Capital Financing Requirement (CFR): Approval is requested to the level set as at 28/02/25	312,313	296,331	294,569	288,010	318,630
Comment	Movement from the projected outturn at 30 November is due to the revised planning of capital projects within both the Housing and General Fund Capital Programmes, moving capital spend from the current to the following financial year, along with changes to the repayment of loans fund principal resulting from a move in the repayment method from Equal Instalment of Principal to Annuity, as approved by Council. (£4,699k)				
	that relate to		cial reporting s	clude the asse tandard (IFRS I.	,
Operational Boundary for External Debt: Approval is requested to the level set as at 28/02/25	317,144	301,163	299,400	292,842	327,200
Comment	Movement from the projected outturn as 30 November is due to a reduction in permitted borrowing from that last reported due to a reduction in capital spend in the current year, along with changes to the repayment of loans fund principal resulting from a move in the repayment method from Equal Instalment of Principal to Annuity, as approved by Council. (£3,004k)				
	This indicator has also been revised to include the assets (£37,362k) that relate to the new financial reporting standard (IFRS 16) and approval is requested at this revised level.				

Authorised Limit For External Debt: Approval is requested to the level set as at 28/02/25	354,496	336,116	334,090	326,548	360,455	
Comment	In addition to the explanation for the Operational Boundary for External Debt movement from 30 November above, the Authorised limit for External Debt also includes a further allowance to cover any unexpected temporary movements.(£3,455k) This indicator has also been revised to include the assets (£37,362k) that relate to the new financial reporting standard (IFRS 16) and approval is requested at this revised level.					
Gross Debt: Approval is requested to the level set as at 28/02/25	262,188	237,688	237,688	237,688	271,313	
Comment	This indicator has been revised to include the assets (£33,625k) that relate to the new financial reporting standard (IFRS 16) and approval is requested at this revised level.					
Gross Debt to CFR (Under) / Over	(50,125) (58,643) (56,881) (50,322) (47,317)					
Comment	Movement from the projected outturn at 30 November is as a result of a reduction in net capital expenditure in the current year along with changes to the repayment of loans fund principal resulting from a move in the repayment method from Equal Instalment of Principal to Annuity, as approved by Council.					
Financing to Net Revenue Stream Non – HRA HRA: Approval is requested to the level set as at 28/02/25	6.3% 35.1%	5.9% 35.0%	5.9% 35.3%	5.9% 35.4%	7.5% 35.0%	
Comment	Movements from the projected outturn at 30 November relates to changes in the repayment of loans fund principal as a result of moving from an Equal Instalment of Principal to an Annuity repayment method, as approved by Council, along with increases to both revenue streams.					
	This indicator has also been revised to include the assets that relate to the new financial reporting standard (IFRS 16) and approval is requested at this revised level.					

HRA - Ratio of Debt to Revenue	334.8%	324.0%	326.2%	324.6%	324.7%		
Comment	Movement from the projected outturn at 30 November relates to marginal movements within the Housing Capital Programme, moving capital spend from the current to the following financial year along with changes to the repayment of loans fund principal as a result of moving from an Equal Instalment of Principal to an Annuity repayment method, as approved by Council.						
HRA – Debt Per Dwelling £	16,891 16,575 16,080 16,032 16,030						
Comment	Movement from the projected outturn at 30 November relates to marginal movements within the Housing Capital Programme, moving capital spend from the current to the following financial year along with changes to the repayment of loans fund principal as a result of moving from an Equal Instalment of Principal to an Annuity repayment method, as approved by Council.						
Code of Practice For Treasury Management	The Council has adopted the CIPFA Treasury Management in the Public Services: Code of Practice and Cross-Sectoral Guidance Notes. All of the approved activities within the Council Treasury Management Policy Statement have been complied with.						

The movement between the Capital Financing Requirement and the Gross Debt indicates the amount of internal borrowing required. This means that the capital borrowing need (the Capital Financing Requirement), has not been fully funded by external loan debt as the cash supporting the Council's reserves, balances and cash flow has been used as a temporary measure. This strategy remains both prudent and cost effective as borrowing costs are currently relatively high and the Head of Finance has requested that borrowing, where possible, is not undertaken until interest rates come down from their current level.

	Approved Indicator £'000s	Projected Outturn @ 30/06/24 £'000s	Projected Outturn @ 30/09/24 £'000s	Projected Outturn @ 30/11/24 £'000s	Projected Outturn @ 28/02/25 £'000s
Capital Financing Requirement	£312,313	£296,331	£294,569	£288,010	£318,630
Gross Debt	£262,188	£237,688	£237,688	£237,688	£271,313
Internal Borrowing Required	£50,125	£58,643	£56,881	£50,322	£47,317

5. DEBT PERFORMANCE INDICATOR

The Treasury Strategy sets out the following debt performance indicator:

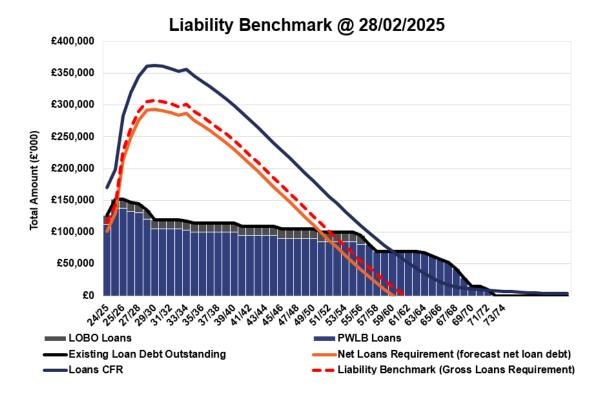
i) Average "pool rate" compared to Scottish average:
 This information is only available after the year end.

6. LIABILITY BENCHMARK

The Council is required to estimate and measure the Liability Benchmark (LB) for the forthcoming financial year and the following two financial years, as a minimum. It is a projection of the amount of loan debt outstanding that the Council needs to fund its existing debt liabilities, planned prudential borrowing and other cashflows.

There are four components to the LB: -

- **1. Existing loan debt outstanding**: the Authority's existing loans that are still outstanding in future years.
- 2. Loans CFR: this is calculated in accordance with the loans CFR definition in the Prudential Code and projected into the future based on approved prudential borrowing and planned Loans Fund principal repayments.
- 3. **Net loans requirement**: this shows the Authority's gross loan debt less treasury management investments at the last financial year-end, projected into the future and based on its approved prudential borrowing, planned Loans Fund principal repayments and any other major cash flows forecast.
- **4. Liability benchmark** (or gross loans requirement): this equals net loans requirement plus short-term liquidity allowance.



7. APPROVED ORGANISATIONS FOR INVESTMENT

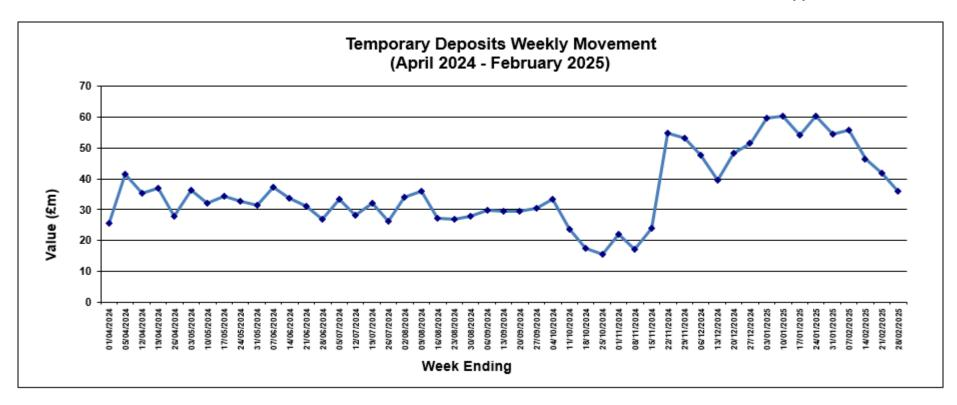
In line with normal practice, the status of all Banks and Building Societies has been reviewed in order to amend the current list of approved organisations for investment (see appendix 8). No changes have been made since that last reported on 23 January 2025. All lending is in line with the permitted methods of investment, which were approved by Council on 28 February 2024 as part of the Treasury Management Strategy report.

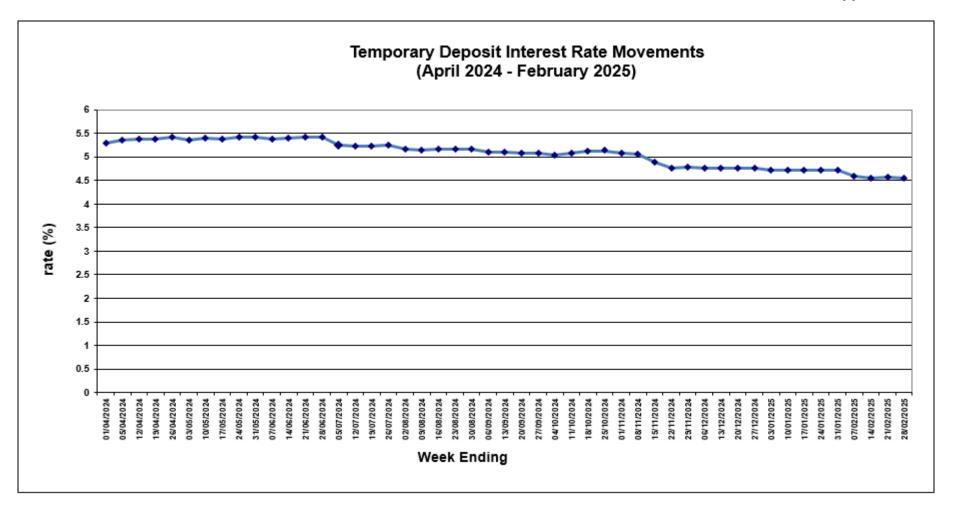
As a result of the banking crisis and in line with prudent financial management, investments have been restricted to UK organisations with high credit ratings. Also, the maximum period of investment was restricted to 6 months, in line with advice from our Treasury Advisers, MUFG Corporate Markets (previously Link Asset Services). These measures have been taken as part of a risk managed process designed to protect the principal of the sums invested.

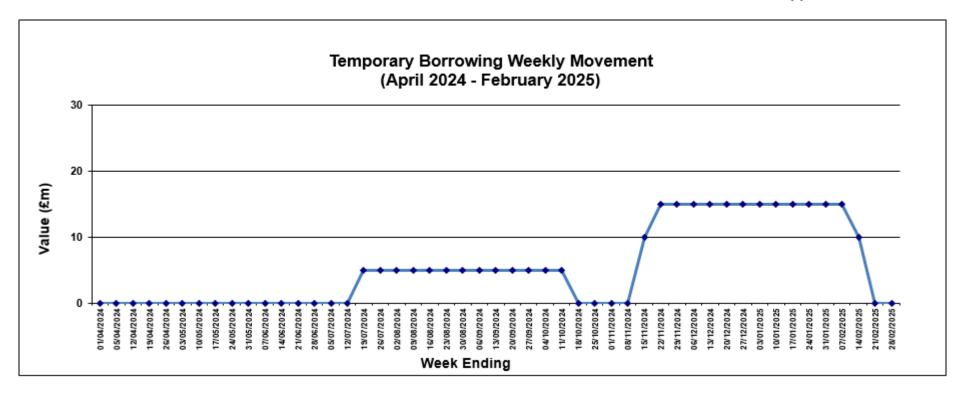
Credit ratings of organisations on the counter-party list are subject to continuous monitoring and review to ensure that subject to available professional advice, approved organisations remain sound for investment purposes.

8. TREASURY MANAGEMENT RISK

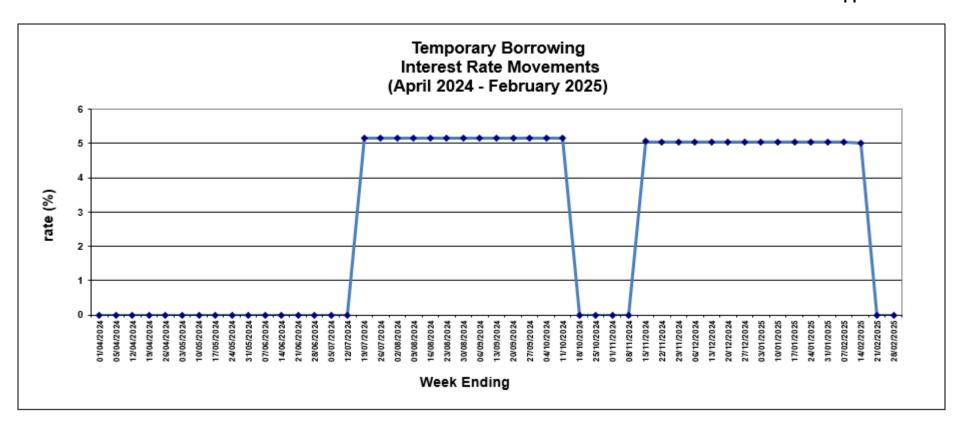
Within the Operational Risk Register for Accountancy Services there is a risk listed that highlights the difficulty in obtaining sufficient institutions, that meet the Council's criteria, to invest surplus funds with. To minimise this risk, the Council has six Money Market Funds which provide highly diversified investments.



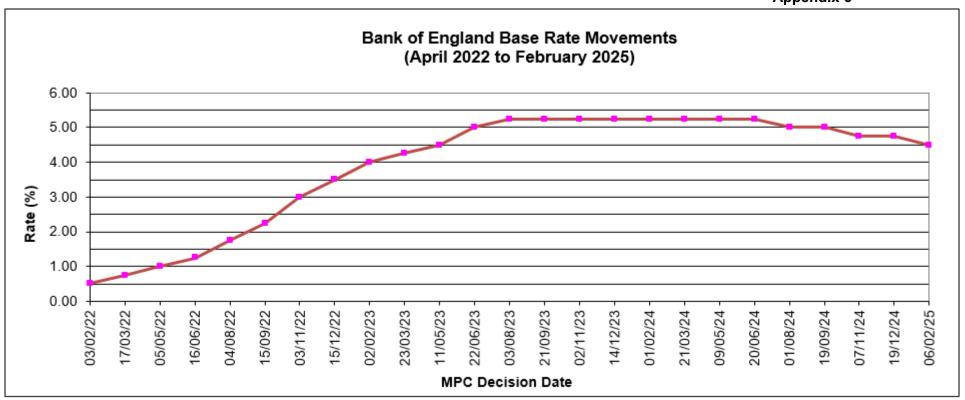




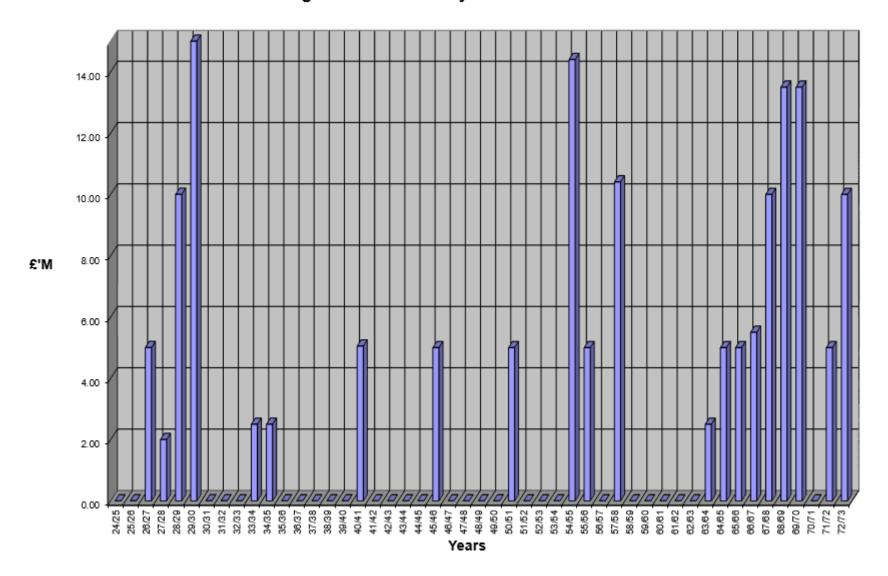
29 Appendix 5



Appendix 6



Appendix 7
Long Term Debt Maturity Profile as at 28/02/2025



Appendix 8

EAST RENFREWSHIRE COUNCIL ORGANISATIONS APPROVED FOR THE INVESTMENT OF SURPLUS FUNDS Limits

Banking Group		Individual Counterparty		Deposit	Transaction
Bank of England		Debt Management Office	£30m	£10m	
		UK Treasury Bills		£5m	£5m
Barclays Banking Group		Barclays Bank plc		£5m	£5m
Goldman Sachs International Bank				£10m	£10m
Lloyds Banking Group:		Bank of Scotland plc Lloyds Bank Corporate Mkt (NRF)	}	£10m	£10m
Royal Bank of Scotland Group:			}	£10m	£10m
Santander Group		Santander UK plc		£10m	£10m
Standard Chartered Bank				£10m	£10m
Nationwide BS Group		Nationwide BS Virgin Money plc (Clydesdale)	}	£10m	£10m
Local Authorities					
All Local Authorities including Police & Fire				£5m	£5m
Money Market Funds and Ultra- Maximum limit of £10m per fund	Short Dated Bo	and funds		£60m	£10m
Credit Ratings	C:tab	Maad			COD
Lī	Fitch □ ST	Moody LT ST	ys	L	S&P 「 ST
Minimum Criteria A- (unless Government backed) (please note credit ratings are	F1 not the sole me	A3 P-1/P-2		A A	-1/A-2

Limit

Investment of surplus funds is permitted in each of the above organisations, limits can only be exceeded or another organisation approved with written permission of the Chief Financial Officer.

Deposit Periods

The maximum period for any deposit is based on the Link Asset Services suggested duration matrix, with a maximum of 6 months. These limits can only be exceeded with the written permission of the Chief Financial Officer.

Hub scheme deposit periods are dependent on the lifetime of the associated scheme.